

YOUTH RISK BEHAVIOR SURVEY SUMMARY OF FINDINGS FOR 2024

Prepared For



2024 Emerson YRBS Methodology

- Conducted since 1997
- Sponsored by Emerson Health and select public school districts
- Survey students in 6th and 8th-12th grades
- 2024 data collected in March
- Students are guaranteed confidentiality, and no identifying information is gathered
- 7,885 participants among 9,722 students (81% response rate)

Differences of 5% or more are highlighted in red

Students Participating in 2024 Emerson YRBS

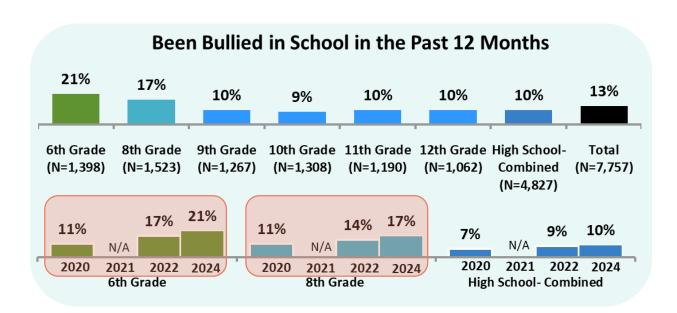
	Total Surveyed	6th Grade	8th Grade	High School	Other
2024 TOTAL:	7,885	1,415	1,537	4,890	12
Acton-Boxborough Regional School District	2,213	366	394	1,450	3
Ayer Shirley Regional School District	198	106	91	0	1
Bedford Public Schools	1,005	198	177	629	1
Concord-Carlisle High School/Concord Public Schools	1,327	179	187	960	1
Carlisle Middle School/Carlisle Public Schools	113	59	53	0	1
Groton-Dunstable Regional School District	749	148	142	457	2
The Bromfield School (Harvard Public Schools)	426	82	80	264	0
Littleton High School/Littleton Public Schools	429	0	115	313	1
Maynard Public Schools	413	77	83	253	0
Nashoba Regional School District	982	200	215	564	3

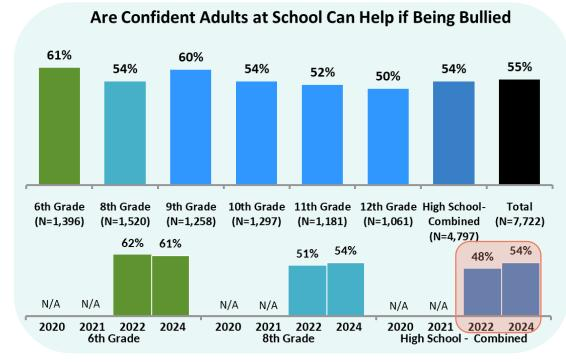




Select Detailed Findings Negative Trends

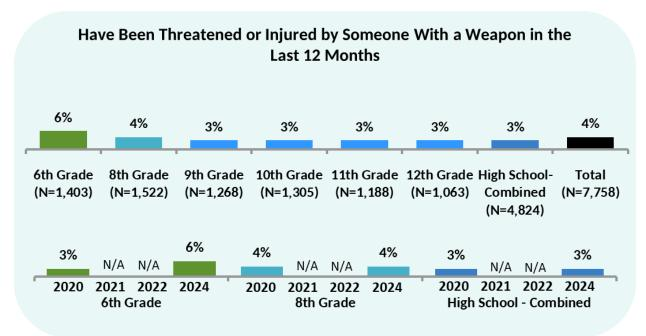
Being Bullied and Coping with Bullying

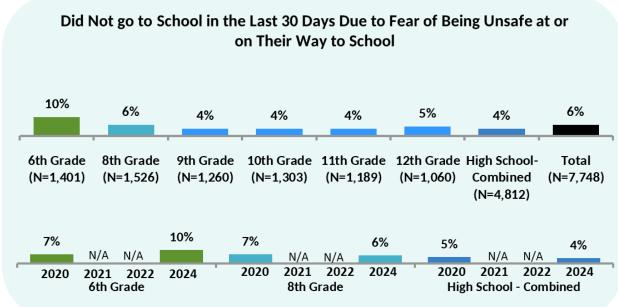






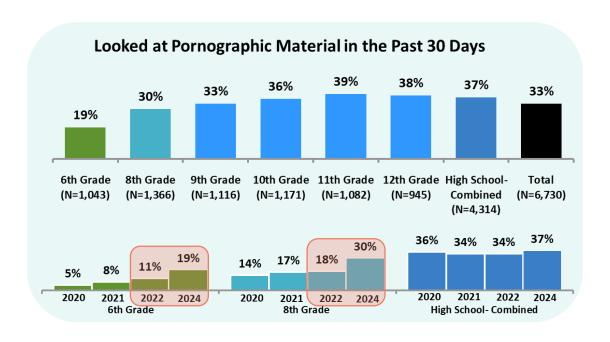
Threat, Injury, and Absence





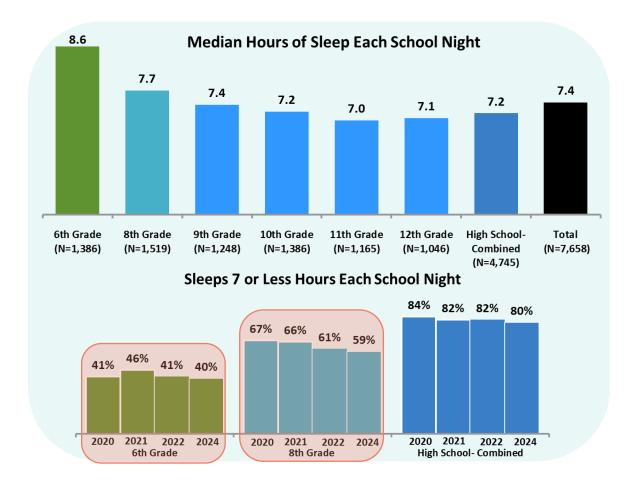


Pornography





Sleep

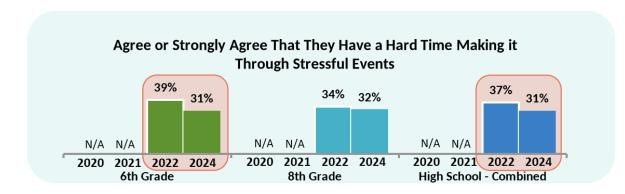


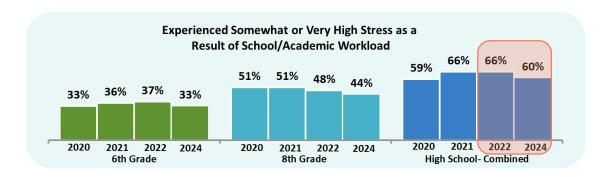


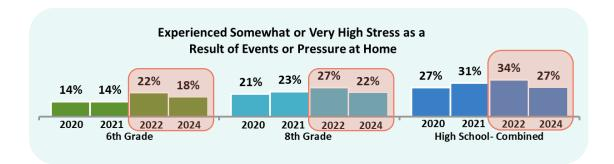


Select Detailed Findings Positive Trends

Handling Stressful Events and Sources of Stress

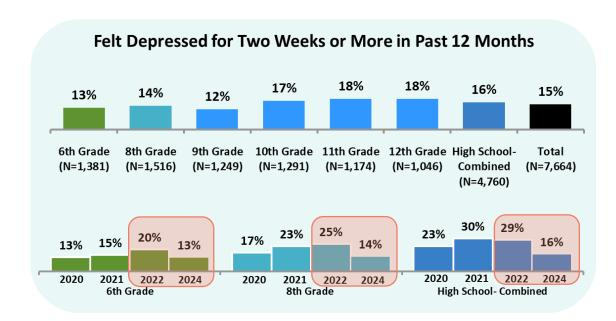


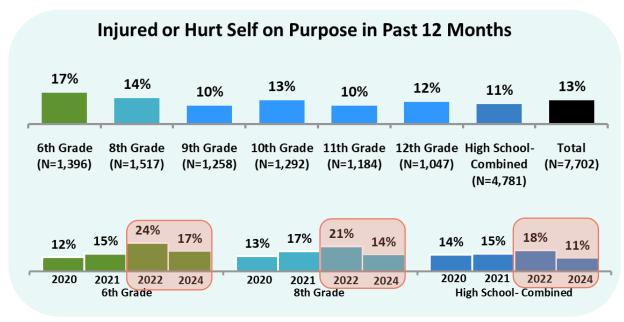






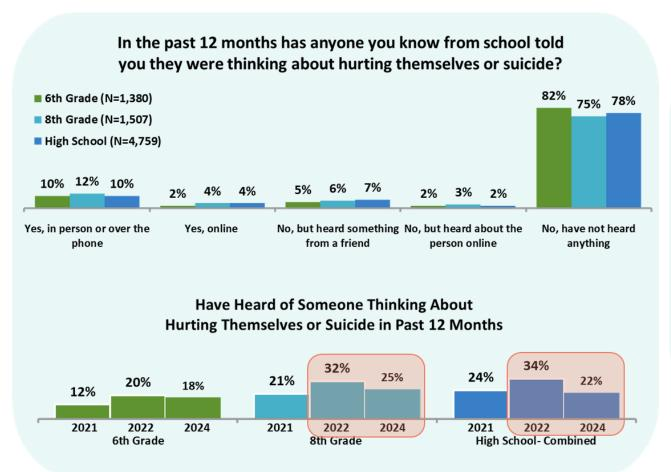
Depression and Self-Harm

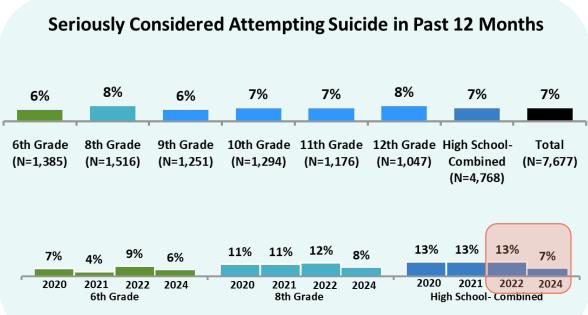






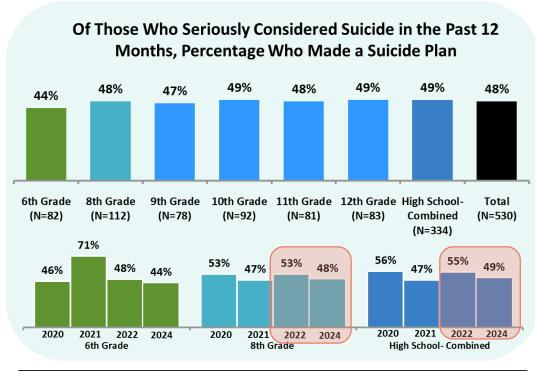
Hearing about Suicide and Suicide Consideration



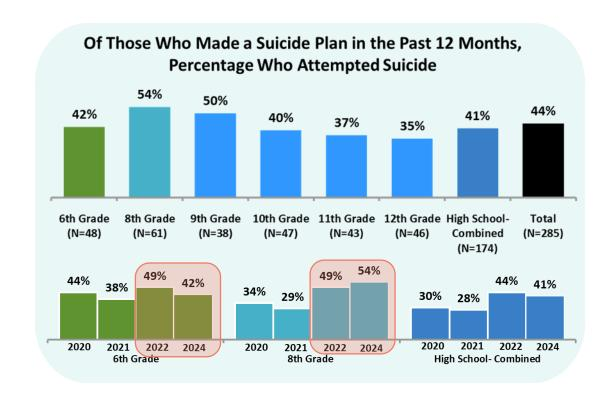




Suicide Planning and Attempts

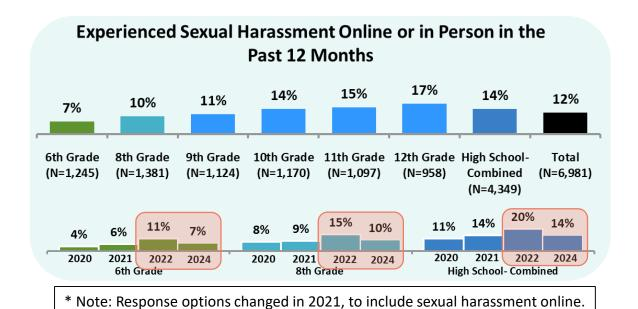


*Note, N=7 for 6th graders in 2021, and may not represent the population



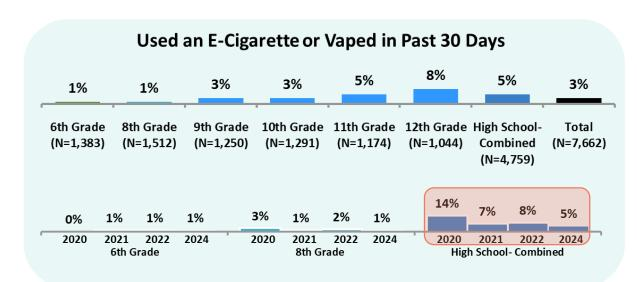


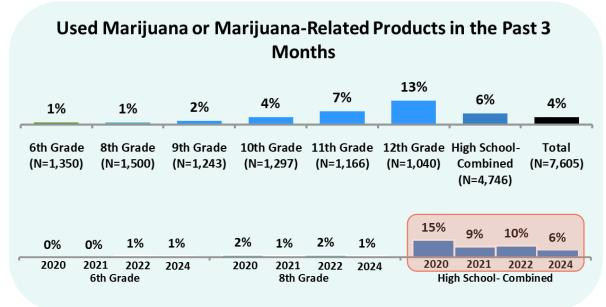
Sexual Harassment





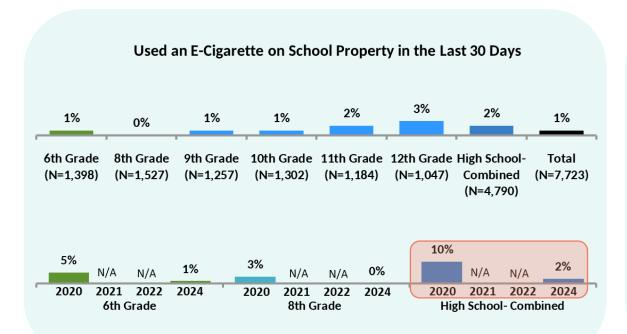
E-Cigarette and Marijuana Usage

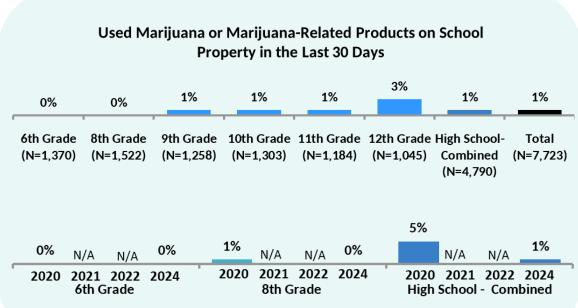






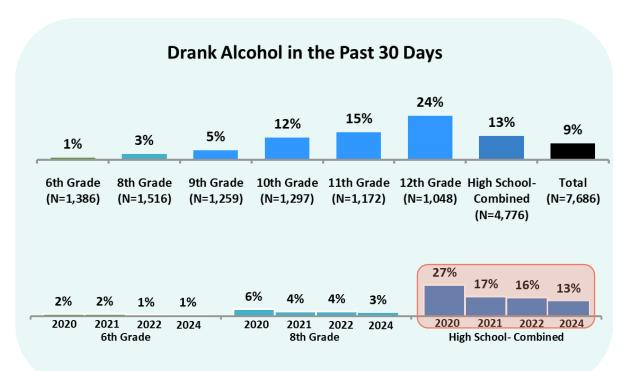
Drug Use on School Property

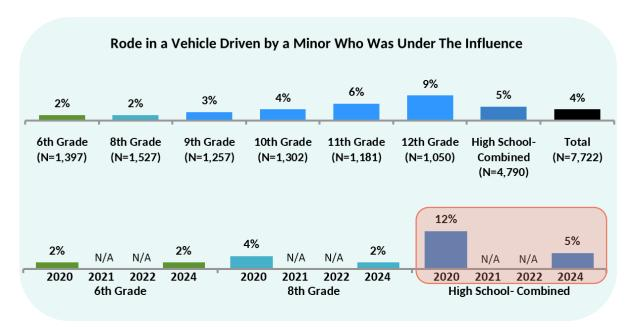






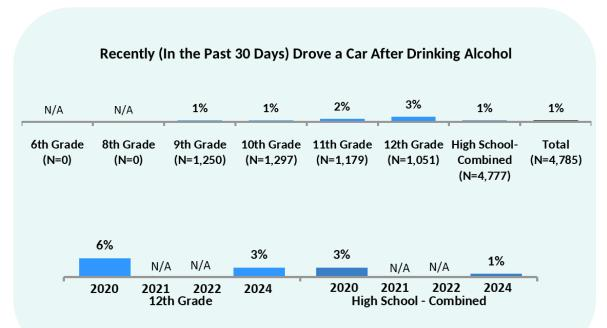
Alcohol Consumption and Riding with Someone Under the Influence

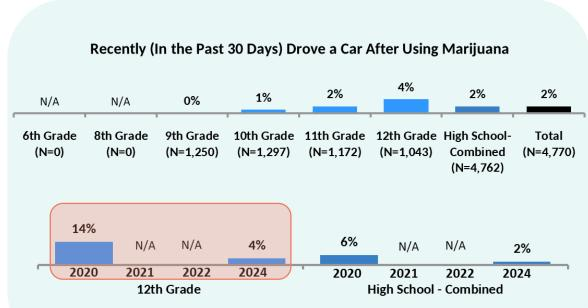






Driving Under the Influence of Alcohol or Marijuana

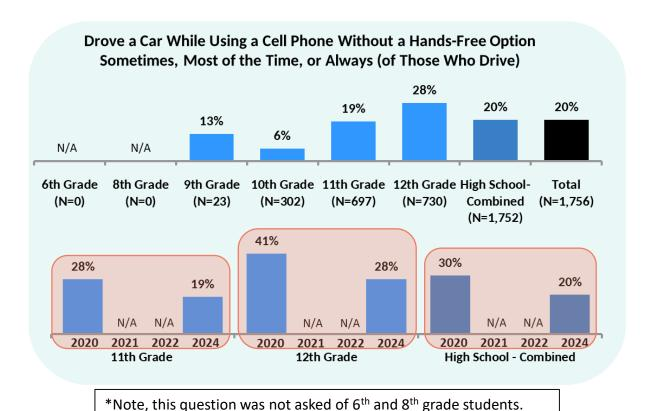




*Note, these questions were not asked of 6th and 8th grade students.

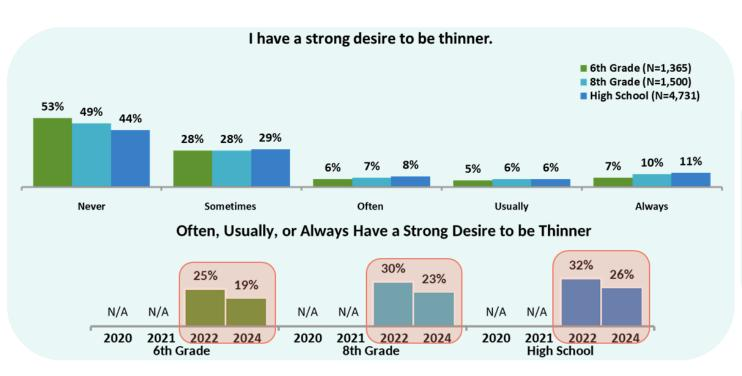


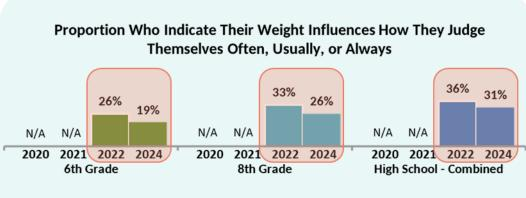
Using Cell Phones While Driving





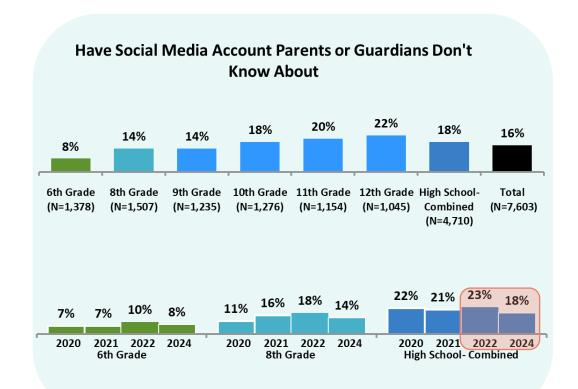
Desire to be Thinner and Impact of Weight on Image

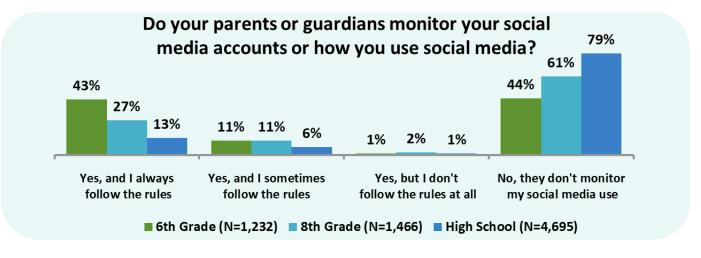






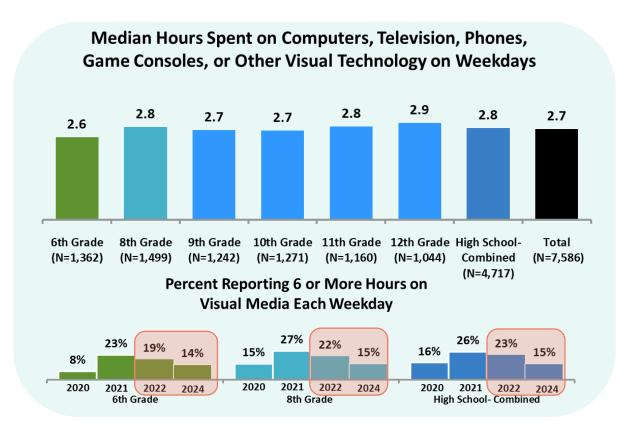
Parental Involvement on Social Media

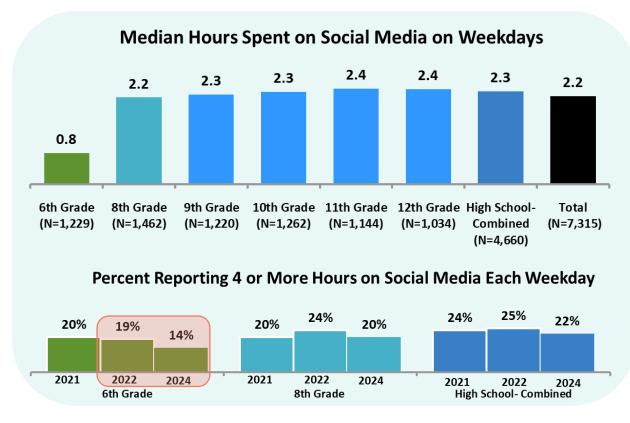






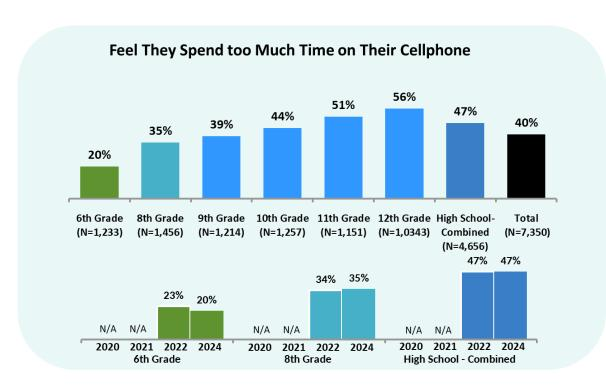
Screen Time and Social Media

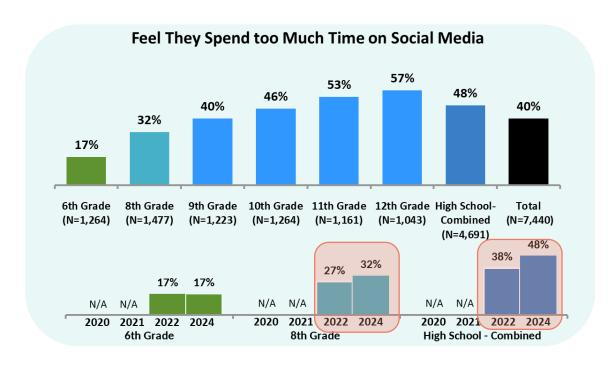







Perception of Time Spent on Cellphones and Social Media

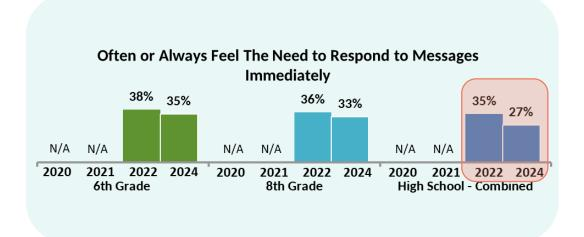






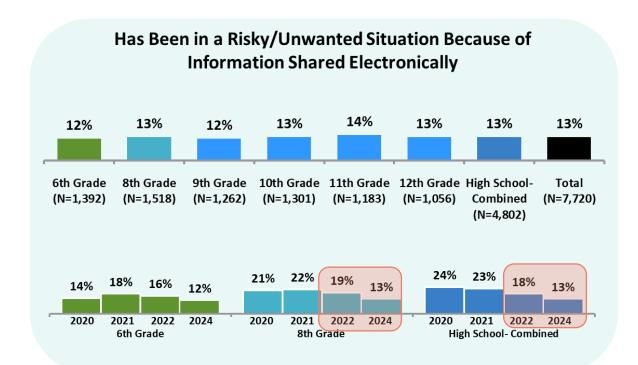
Electronic Devices in the Bedroom and Distractions

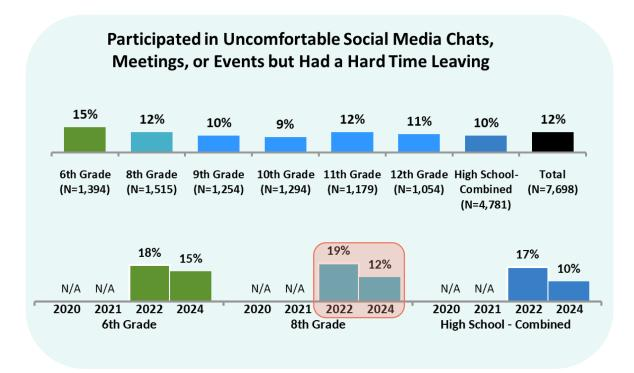






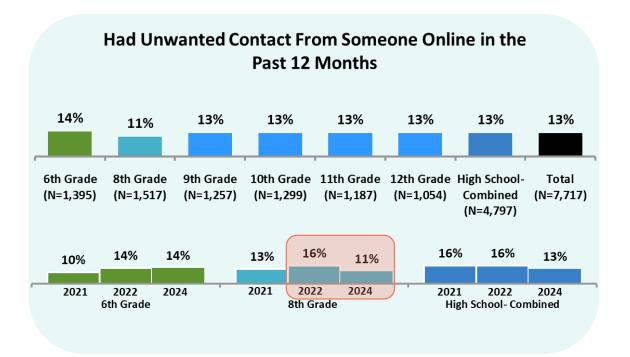
Risky Online Behaviors and Unwanted Contact





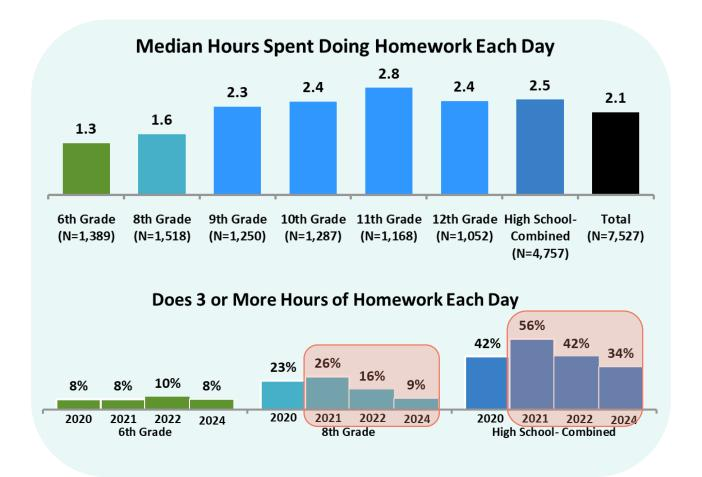


Unwanted Online Contact





Homework







Higher Risk Groups

Students who identify as transgender, non-binary, or non-heterosexual are especially vulnerable.

Among other risk factors, those with non-traditional gender identities or sexual orientation are at an increased likelihood to:

identities of sexual orientation are at an increased likelihood to:				
Not feel as if they belong at school	22% of transgender students 22% of non-binary students 17% of non-heterosexual students			
Be bullied	28% of transgender students 28% of non-binary students 21% of non-heterosexual students			
Be sexually harassed	27% of transgender students 28% of non-binary students 26% of non-heterosexual students			
Be depressed	40% of transgender students 38% of non-binary students 35% of non-heterosexual students			
Self-harm	35% of transgender students 42% of non-binary students 33% of non-heterosexual students			
Consider suicide	23% of transgender students 24% of non-binary students 19% of non-heterosexual students			

- Students who identify as transgender, non-binary, or nonheterosexual show a disproportionate rate of incidence for several risk factors.
- Notably, especially high proportions of these students indicate recently feeling depressed or engaging in self-harm.
- Most concerningly, just under a quarter of students who identify as transgender or non-binary also indicate having considered suicide at some point in the last 12 months.
- These students who identify as non-binary or transgender are more than twice as likely to not know where to go or who to talk to if they had a serious problem, indicating that many suffer in silence.



Certain racial and ethnic groups also have an increased incidence of several risk factors or behaviors.

Certain racial and ethnic groups display an increased likelihood of substance use and other risks, including:

e.				
Not feeling like they belong at school	26% of Native Hawaiian/Pacific Islander students 16% of Black/African American students			
Being bullied	33% of Native Hawaiian/Pacific Islander students 24% of Middle Eastern American students 23% of Black/African American students			
Bullying others	23% of Native Hawaiian/Pacific Islander students 10% of Middle Eastern American students			
Being depressed	30% of Southeast Asian American students 26% of Native Hawaiian/Pacific Islander students 25% of Hispanic or Latinx students			
Self-harm	32% of Native Hawaiian/Pacific Islander students 21% of Southeast Asian American students 19% of American/Indian/Alaska Native students			

- While a variety of racial or ethnic groups show higher rates of risk factors and behaviors, this appears to be especially prevalent with Native Hawaiian or Pacific Islander students.
- Many of these groups also have greater rates of not having a trusted adult at school to talk to and not being willing to seek out an adult when they have a serious problem.
 - Given this, consider placing substantial efforts towards making non-white students feel as though they belong and are supported.





Appendix

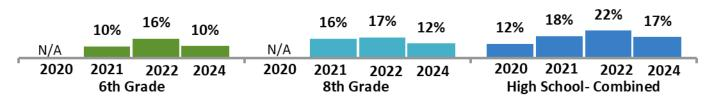


Appendix A: Changes to Questionnaire

Student Demographic Profile

2024	6 [™] Grade	8 th Grade	High School
Gender (Q3)*			
Female	46%	47%	48%
Male	51%	51%	49%
Non-binary	3%	2%	3%
Transgender (Q4)			
Yes	4%	3%	4%
No	92%	94%	94%
Not sure	4%	2%	2%
Sexual Orientation (Q5)			
Straight (heterosexual)	79%	84%	79%
Gay or lesbian (homosexual)	2%	2%	4%
Bisexual	5%	7%	10%
Another orientation (asexual, pansexual etc.)	3%	3%	3%
Not sure	11%	4%	4%
Race/Ethnicity- Select as many as apply (Q15)	*		
American Indian or Alaska Native	4%	3%	2%
Asian American	17%	17%	21%
Black or African American	6%	5%	6%
Hispanic or Latino/Latina/Latinx/Latine	8%	11%	9%
Middle Eastern American	3%	3%	3%
Native Hawaiian or Pacific Islander	1%	1%	1%
Southeast Asian American	2%	2%	2%
White	63%	70%	71%
Don't Know	8%	3%	1%

Identify as Non-Heterosexual



^{**}Note: Race and ethnicity percentages add to over 100% as students were allowed to select multiple options.



While the proportion of those who identify as non-heterosexual increased from 2020 to 2022 for all three groups, all groups saw a drop in the proportion of those who identify as non-heterosexual for 2024.

	Questions that changed compared to previous years				
Q3			How do you identify yourself? • Female • Male • Transgender • Other (Non-binary, etc)		
	2024	2022	2021		2020
Q4	were assigned at hirth?		Do you identify as transgende	er?	
			2022		
Q5	 How do you think of yourself? Straight (attracted to people the opposite gender as you, also known as heterosexual) Gay or lesbian (attracted to people the same gender as you, also known as homosexual) Bisexual (attracted to people both the same and opposite gender as you) Something else (asexual, pansexual, etc.) Not sure 		How do you think of yourself Straight (heterosexual) Gay or lesbian (homosexual) Bisexual Something else (asexual, p) Not sure	al)	
	2024		2022	2021	2020
Q15-22	How do you describe yourself? – Hispanic or Latino/Latina/Latinx/Latine included instead of as a separate ethnicity question How do you describe yourself? – asked if they identified as Hispanic Latino/Latina/Latinx separately.		ed as Hispanic or		
	2024		2022	2021	2020



	Questions that changed compared to previous years					
Q 48	During the past 30 days, on how many days have you seen or heard pictures, stories, sounds, or actions that show nudity or sexual behavior, either in electronic or any other format? • I have not seen or heard any in the past 30 days • 1 or 2 days • 3 to 5 days • 6 to 9 days • 10 to 19 days • 20 to 29 days • All 30 days		During the past 30 days, on how many days did you look at pornographic material, either in electronic or any other format? • I have not looked at pornographic material in the past 30 days • 1 or 2 days • 3 to 5 days • 6 to 9 days • 10 to 19 days • 20 to 29 days • All 30 days			
	2024			2022 20	2020	
Q52	During the past 12 months, have you received unwelcome comments or actions of a sexual nature which made you uncomfortable (sexual harassment)? • Yes, this happened to me online • Yes, this happened to me in person • Yes, both online and in person • No, this hasn't happened to me		During the past 12 months, have you received unwelcome comments or actions of a sexual nature which made you uncomfortable (sexual harassment) from others in school? • Yes • No			
	2024	2022	2021	20	020	
Q55			During the past 12 months, what experienced as a result of your ac			
	2024	2022	2021*	2021*	2020	



Questions that changed compared to previous years

Q56-71	 All that apply to you. Nothing Exercise Drinking alcohol Doing drugs Smoking cigarettes Vaping/Juuling/Vuseing Self-injury Watching t Avoidance stress, wall Eating Gaming 	ignoring the ing away • Talking to someone I trust • Not eating or avoiding food	Which of the following strategies do you use (Choose all that apply) Nothing Exercise Drinking/drugs/smoking Vaping/Juuling/Vuseing Mediation/ relaxation activities	
	 Mindfulness/Mediation activities 2024 	Going onlineOther	2021	2020
Q77	If you attempted suicide during the past 12 months, did any attempt result in an injury, poisoning, or overdose that had to be treated by a doctor or nurse? (Asked only of those who attempted suicide) • Yes • No		If you attempted suicide during the past 12 months, did any attempt result in an injury, poisoning, or overdose that had to be treated by a doctor or nurse? • I did not attempt suicide during the past 12 months • Yes • No	
	2022	2021	2020	2018
Q78	In the past 12 months, has anyone you know from school told you they were thinking about hurting themselves or suicide? • Yes, they told me in person, on a phone/video call, or in a text • Yes, they told me online (direct messaging, email, in social media, etc) • No, but I saw or heard something about the person from a friend • No, but I saw or heard something about the person online • No, nobody at school has told me they were thinking about hurting themselves or suicide		 themselves or suicide, and did you tell an adult about it? (Not compared to new version of the No one told me they wanted to hurt themselves, and I'm not worried about anyone No one told me they wanted to hurt themselves, but I am worried about someone Yes, someone told me, but I didn't tell an adult Yes, someone told me, and I did tell an adult 	
2024 2022 2021		20	20	



	Question	ons that changed compared to p	revious years	
Intro for Q80	The next questions ask about your experiences wit includes beer, wine, hard seltzers , and liquor such questions, drinking alcohol does NOT include drink	as rum, gin, vodka, or whiskey. For these	substances. Alcohol includes as rum, gin, vodka, or whisk	t your experiences with alcohol and other beer, wine, wine coolers, and liquor such ey. For these questions, drinking alcohol few sips of wine for religious purposes.
	202	4	2022	2021 2020
Q80	During the past 30 days, on how many days did you have at least one drink of alcohol? • I have never had a drink of alcohol other than a few sips • I have drunk alcohol (more than few sips) but not within the past 30 days • 1 or 2 days • 3 to 5 days • 6 to 9 days • 10 to 19 days • 20 to 29 days		During the past 30 days, on how many days did you have at least one drink of alcohol? • 0 days • 1 or 2 days • 3 to 5 days • 6 to 9 days • 10 to 19 days • 20 to 29 days • All 30 days	
	2024	2022	2021	2020
Q81	During the past 30 days, on how many days did you have 5 or more drinks of alcohol in a row, that is, within a couple of hours? • I have never had 5 or more drinks in a row within a couple hours • I have had 5 or more dinks in a row within a couple of hours, but not within the past 30 days • 1 or 2 days • 3 to 5 days • 6 to 9 days • 10 to 19 days • 20 to 29 days • All 30 days		of alcohol in a row, that is, within a couple of hours? • 0 days	
	2024	2022	2021	2020



Questions that changed compared to previous years					
Q82	During the past 30 days, on how many days did you use an electronic e-cigarette*, also called vaping, juuling, or vusing? • I have never used and e-cigarette or vaped • I have used an e-cigarette or vaped but not in the last 30 days • 1 or 2 days • 3 to 5 days • 6 to 9 days • 10 to 19 days • 20 to 29 days • All 30 days		During the past 30 days, on how many days did you use an electronic cigarette (e-cigarette), also called vaping, juuling, or vusing? • 1 or 2 days • 3 to 5 days • 6 to 9 days • 10 to 19 days • 20 to 29 days • All 30 days		
	2024	2022	2021	2020	
Q90	 3 to 5 days 6 to 9 days 10 to 19 days 		During the past 30 days, on how many days did you use marijuana or marijuana-related products (not including CBD oil)? • 0 times • 1 or 2 days • 3 to 5 days • 6 to 9 days • 10 to 19 days • 20 to 29 days • All 30 days		
	2024	2022	2021	2020	



	Questions that changed compared to previous years					
Q101-109	During the past 30 days, without a doctor's advice, have you done any of the following to lose weight or keep from gaining weight?		During the past 30 days, without a doctor's advice, have you done any of the following to lose weight or keep from gaining weight?			
	 Exercised to lose weight Ate less food or fewer calories (dieted) Went without food for 24 hours or more (also called fasting) Went on a cleansing diet Colon cleanse 	 Made myself vomit Avoided unhealthy foods or foods that didn't fit in my diet Took laxatives Took diet pills, powders, or liquids I did not do any of these 	 Go without eating for 24 hours (also called fasting) Go on a cleansing diet Colon cleanse Make myself vomit Take laxatives 	 Take diet pills, powders, or liquids None of these 		
	2024	2022	2021	2020		
Do your parents or guardians monitor your social media accounts or how you use social media? • Yes, they monitor my social media use and I always follow the rules • Yes, they monitor my social media use and I sometimes follow the rules • Yes, they monitor my social media use and I don't follow the rules at all • No, they don't monitor my social media use. Q125		social media? Check all that apply:) They do not monitor my social media at a line of the	media accounts or use my phone/tablet/computer weekly or more often ring software ne/tablet/computer blet/computer at certain times blet/computer in certain places in our home ts or use in some other way			
	2024	2022	2021	2020		

